ERA 300 ENTERPRISE ANALYTICS - ANALYSIS STUDIO ENTERPRISE ANALYTICS - ANALYSIS STUDIO QUICK START WORKSHOP

UF Training & Organizational Development *Human Resources* **UNIVERSITY** of FLORIDA

Analysis Studio Quick Start Guide

This guide is intended for customers that are familiar with and use the PowerPlay cubes in Enterprise Reporting. Analysis Studio replaces PowerPlay and provides the same functionality in Enterprise Analytics with a very similar interface. Users can use Analysis Studio to: Explore data from different angles and gain new insights; find fast answers to organizational questions and make informed decisions by analyzing your data.

Objectives

- Overview of Analysis Studio Basics
 - o Navigation
 - o Analysis Studio Interface
 - Menu Option
 - o Gathering Data
 - o Organizing your Canvas
 - o Drill Through Reports
 - Custom Subsets
 - o Additional Reference Material

myUFL Toolkits - hr.ufl.edu/training/myUFL/Toolkits/

- Web Simulations
- Instruction Guides
- Security Roles
- Training
- Contact Information
- Other Helpful Information

Access & Security

- ER is available to all faculty and staff
- Request Roles via myUFL with your Departmental Security Administrator o FI access is granted with the UF_FI_UNIVERSAL_INQUIRY o HR access is tied to your HR PeopleSoft Roles

Benefits of Enterprise Reporting

- Self-service/On-demand Web Access
- Get what you need FASTER
- Reduce need for shadow databases
- Reduce reliance on IT staff
- Meet reporting needs for all departments
- New and historic data

The Best Experience

- Internet Explorer with Compatibility Mode enabled for ufl.edu
- Save time by turning data off while creating your view and filtering Get Data Later Settings > Get Data Later



avigation			
NavBar: Main Menu	Q Q ≡		
Recent Place			
My Favorites			
Main Menu			
UF		myUFL Enterprise Ana	
🐴 Home 🖿 т	eam content > Financial Information > Financia	l Information Tool 🕒 🍸 📬	

Analysis Studio Interface – Similar to PowerPlay!

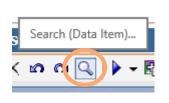
	Insertable Objects	C 02XXXXXXX OFFICE V		Columns: 2020				Overview Are
	🗉 🚢 All Accounts	Suppression is applied: Rows, Columns. Re	move All Suppression					
_	All Dates All All Counting Period Type	General Ledger Actuals	Quarter 1	Quarter 2	Quarter 3	Quarter 4	2020	
Source Tree	e ouget Period	0201XXXX PV-VICE PRESIDENT'S OFFICE	394,391,547.64	103,838,402.11	-27,455,378.76	13,695,565.91	484,470,136.90	
	🕖 📟 All Departments	0202XXXX PV-FACULTY DEVELOPMENT	377,630.61	68,191.01	161,427.33	1,712,340.00	2,319,588.95	
	All Budget References	0203XXXX PV-HONORS OFFICE	2,661,039.76	31,648,467.76	-13,221,900.61	-46,812.60	21,040,794.31	
	All Employees (UFID/Name) All Flexfields (College/Dept/Flex)	0204XXXX PV-AIM PROGRAM	4,341,480.84	-163,018.91	1,562,434.32	215,897.40	5,956,793.65	
	All Funds (college/Dept/Flex) All Funds (by Ledger Group)	0205XXXX PV-INSTITUTIONAL RESEARCH	7,364,953.36	9,287,934.69	7,245,765.77	3,605,971.80	27,504,625.62	
	🙂 🚢 All Source of Funds	0207XXXX PV-UNDERGRADUATE STUDIES	18,889,737.03	17,766,425.74	17,286,870.33	6,838,991.70	60,782,024	Work Area
	🕑 🛲 All Programs	0212XXXX PV-CNTR PRECOLLEGIATE EDUC	8,076,366.04	4,465,784.92	5,028,916.15	692,229.00	18,263,296.11	WORK AICa
	All CRIS (IFAS Only)	0213XXXX PV-THE CENTER (LOMBARDI)	732,610.05	870,708.53	801,918.78	648,231.90	3,053,469.26	
	All Projects (by PIs) All Projects (by Project Dept)	0214XXXXX PV-UF ONLINE	27,835,064.89	19,550,588.02	45,498,245.29	14,910,596.40	107,794,494.60	
	All Projects (by Project)	02XXXXXX OFFICE OF PROVOST	464,670,430.22	187,333,483.87	36,908,298.60	42,273,011.51	731,185,224.20	
	🕖 🛄 Measures							
nalysis Tab	R 2 (M)	Financial Information Tool - UFLOR					×	1
nalvsis Tab			edger Actuals ▼; Show v	alues as actual values 🕶				
	Information - All Departments 🛛 😽		K OFFICE OF PROVOST					
	Name: Departments	Columns: 2020						Duran entire De
	Type: Member Level: (All) Aggregation: Rollup	Context filter: None Report options: No title, N	lo subtitle, Show filters at	the beginning, Page brea	s (none), Portrait, Defaul	t paper size, Default Te	mplate 🥕	Properties Pa

- <u>The Work Area</u> The work area contains the crosstabs and charts that you use to explore and analyze data. You can view your analysis as a crosstab, a chart, or a crosstab and a chart.
- <u>The Source Tree</u> The Source tab of the Insertable Objects pane contains the source tree for the package selected for the analysis.
- <u>The Analysis Items Tab</u> The Analysis Items tab contains items created in the analysis, such as custom sets and named sets.
- <u>The Information Pane</u> The Information pane shows the name, level, attributes (if any), and aggregation associated with the selected item in the source tree, as well as any additional information provided by the data modeler.
- <u>The Properties Pane</u> The properties pane provides a comprehensive view of the crosstab or selected set in the work area.
- <u>The Overview Area</u> You can use the overview area as a convenient place to quickly explore and change the contents of the work area.

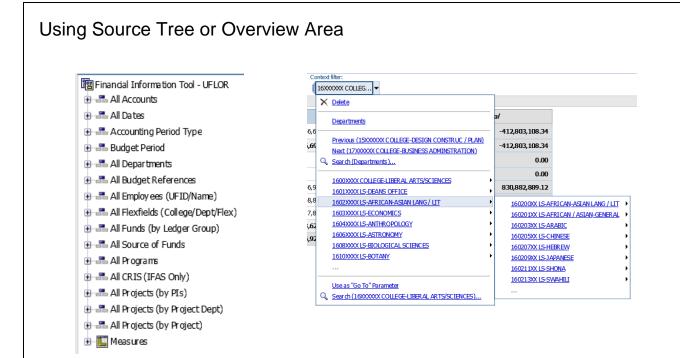


Gathering Data

Search for specific values or descriptions

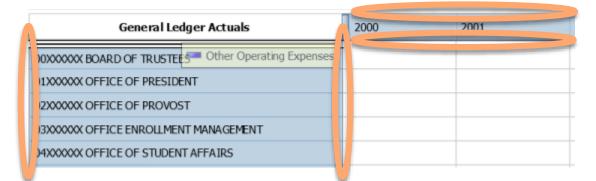


Search in the selected item. You can drag the results int	the work area.	
Selection: Expenses	Results: "Travel" in Expenses	
Keyword:	Name 🛛	
Travel	Travel Expenses	
Stop	Search	
Options:		
○ Starts with the keyword Search all de	etails	
Contains the keyword Case insense	litive	
 Matches the keyword 		
 Ends with the keyword 		
	Show the path	Select all Deselect
Close		

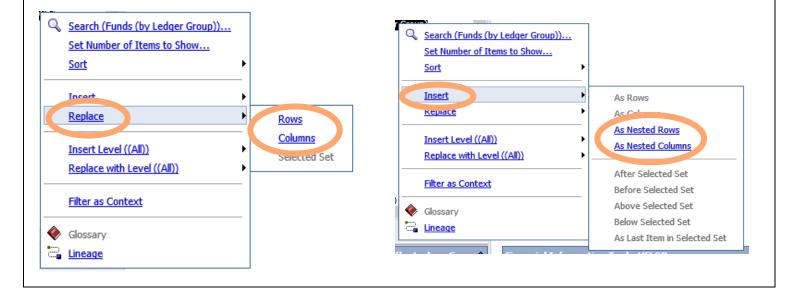


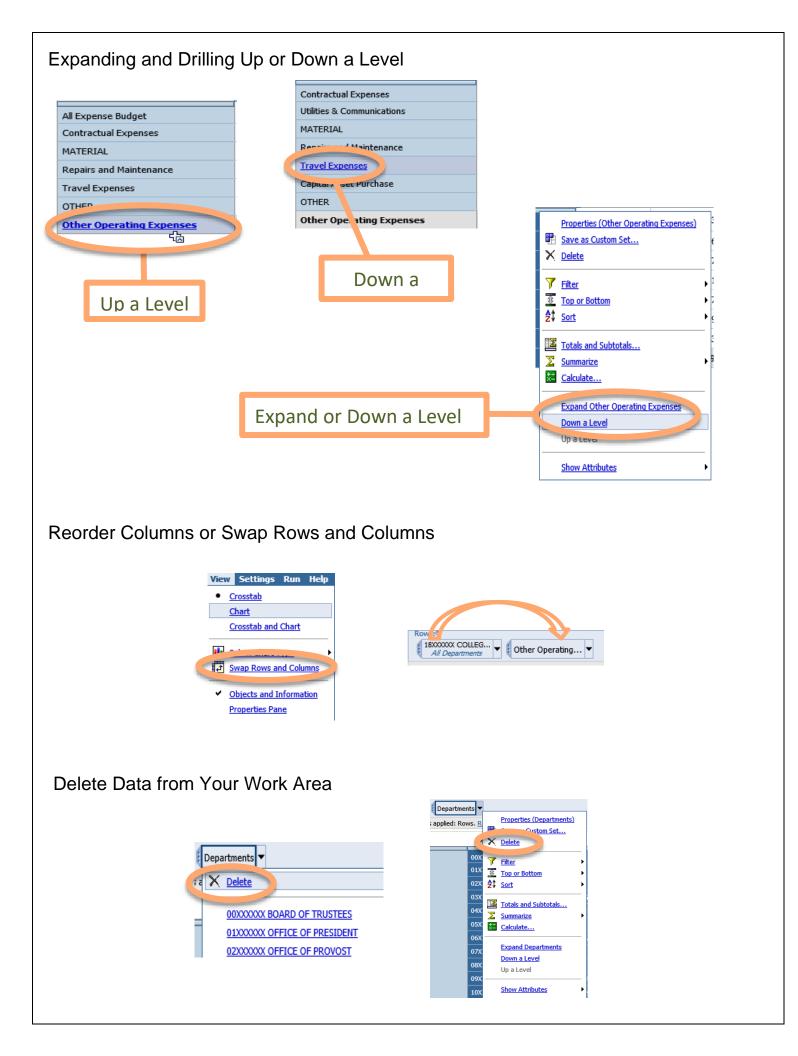
Organizing Your Canvas

'Drag-n-Drop' onto the "Hot Spots" just like PowerPlay!



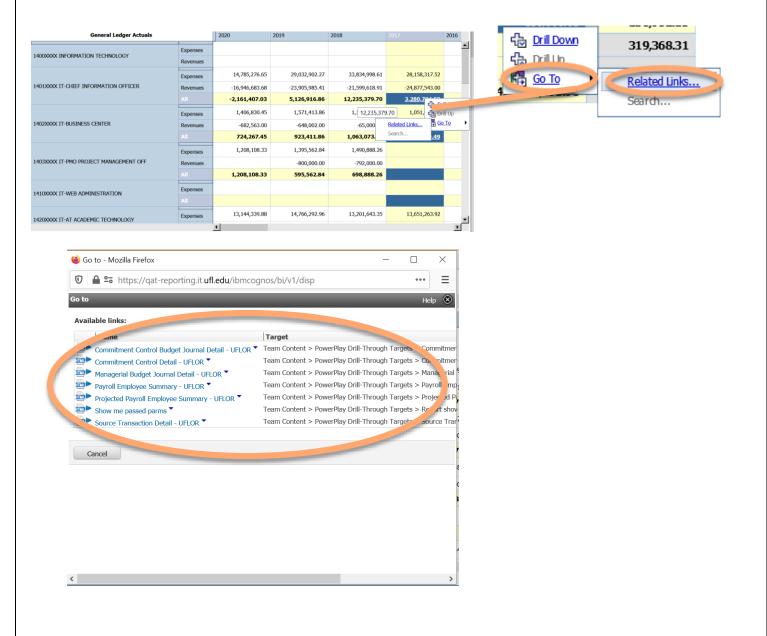
Insert, Replace or Nest Rows and Columns just like PowerPlay!





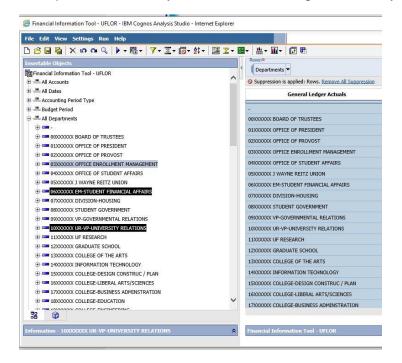
Drill Through Reports - Get the Details!

Access any Related Reports (Drill Through Reports) from within the Cross Tab body by highlighting a cell and using the right click on the mouse to access the drill menu. Navigate to the option Go To and click on Related Links.



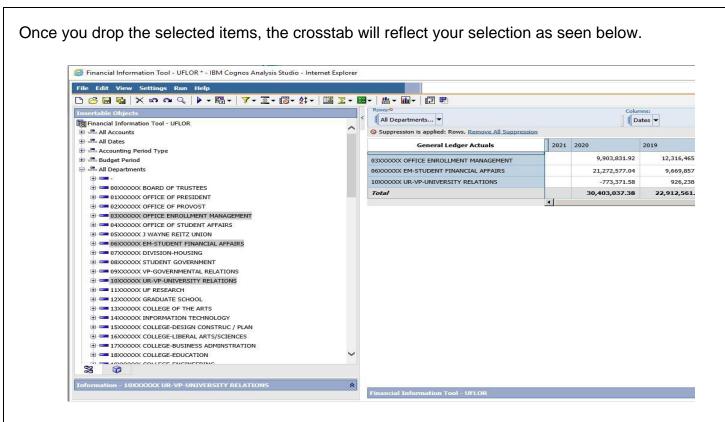
Custom Subsets – 2 Options

Insert, Replace or Nest Rows and Columns just like PowerPlay! Select multiple items directly from the tree using the Ctrl key and your mouse.



Drag the selected items over to the crosstab and drop.

ile Edit View Settings Run Help					
) 🙆 🔜 🐚 🗙 נא 🛍 🔍 🕨 ד 🖬 ד 🔰 🏹 ד 🧊 ד 🗱 ד 🔰	🍱 🔀 - 📓 - 🛍 - 📊 - 🗊 🖷				
nsertable Objects	Rows:®		Columns:		
g Financial Information Tool - UFLOR	S Departments V		Dates 🔻		
E 🚟 All Accounts	Suppression is applied: Rows. <u>Remove All Suppression</u>	on			
- 📲 All Dates	General Ledger Actuals	2021	2020	2019	
Accounting Period Type	2		98,395,88		T
- 🚟 Budget Period		_			÷
All Departments	00XXXXXXX BOARD OF TRUSTEES		174,440.09	97,279.81	
	01XXXXXXXXXXXXXXXXXXXXXXXXXXXXXXXXXXXX		3,109,062.31	3,236,498.92	ŝ
Image: Imag	02XXXXX OFFICE OF PROVOST		23,720,262.78	33,588,908.78	ĝ.
	03XXXXXX OFFICE ENROLLMENT MANAGEMENT		9,903,831.92	12,316,465.73	8
	04XXXXXXX OFFICE OF STUDENT AFFAIRS		12,114,931.74	19,306,356.84	
	05X00000X J WAYNE REITZ UN 21 03X00000X OFFICE	ENROLLMENT M.	ANAGEMENT 6,450,004.06	6,119,679.51	
Image: State of the second secon	06X00000X EM-STUDENT FINAN CAR 05XX/000X EM-STU	IDENT FINANCIA	AFFAIRS 21,272,577.04	9,669,857.55	
🗉 💳 06XXXXXXX EM-STUDENT FINANCIAL AFFAIRS	07X00000X DIVISION-HOUSING == 10X0000X UR-VP-	UNIVERSITY REL	TIONS 5,199,284.21	-1,202,557.43	8
	08XXXXXXX STUDENT GOVERNMENT		-18,214,938.00	-16,944,729.32	đ
	09XXXXXX VP-GOVERNMENTAL RELATIONS		1,354,776.19	683,452.29	
Image: Construction of the second secon	10XXXXXX UR-VP-UNIVERSITY RELATIONS		-773,371.58	926,238.35	
III IIII IIIIIIIIIIIIIIIIIIIIIIII					
I2XXXXXXX GRADUATE SCHOOL	11000000 UF RESEARCH		10,048,650.96	-790,104.33	
13XXXXXXX COLLEGE OF THE ARTS	12XXXXXXX GRADUATE SCHOOL		2,798,271.91	6,121,664.41	
14XXXXXXX INFORMATION TECHNOLOGY	13)00000X COLLEGE OF THE ARTS		19,979,590.14	21,874,118.38	ŝ.
	14XXXXXXXXXXXXXXXXXXXXXXXXXXXXXXXXXXXX		36,016,110.43	41,195,563.83	8
International Contraction Contractica C	15XXXXXX COLLEGE-DESIGN CONSTRUC / PLAN		13,776,484.55	15,194,442.86	ĝ.
17XXXXXX COLLEGE-BUSINESS ADMINSTRATION	16XXXXXX COLLEGE-LIBERAL ARTS/SCIENCES		136,038,739.93	148,085,363.32	ŝ.
INVOXOX COLLEGE-EDUCATION	17XXXXXX COLLEGE-BUSINESS ADMINSTRATION		30,853,518.41	38,346,388.99	đ
		4			
formation - 10XXXXXXX UR-VP-UNIVERSITY RELATIONS	Financial Information Tool - UFLOR				_



Finally, from here if you right click on the selected items in the crosstab, you can see a drop down menu where you can save your items as a custom set.

🔗 🖬 🐚 🗙 📭 😋 🔍 🕨 - 闘 - 🍞 - 王 - 🐻 - 鈴 - 🎼	🗷 🛛 🕶 🔛 🕶	# - Ⅲ-	(2 P)					
sertable Objects		Rows:0				C	Column	ns:
Financial Information Tool - UFLOR		All Departme	nts 🔻				Date	tes 🔻
All Accounts	<u> </u>	Suppression is	applied: Rows. <u>Remove All S</u>	uppressio	1			
All Dates			Seneral Ledger Actuals		2021	2020	1	2019
Accounting Period Type			Seneral Ecoger Actuals					
Budget Period	<u>a</u>	3XXXXXXX OFFI	E ENROLLMENT MANAGEMEI			9.903.831.9	32	12
All Departments	0	6XXXXXX EM-S	FUDENT FINANCIAL AFFAIRS	- m.	Save as Cue	stom Set		9
· · · · · · · · · · · · · · · · · · ·	1	0XXXXXX UR-V	P-UNIVERSITY RELATIONS	~	Delete			
E CONCOMPANY BOARD OF TRUSTEES		Total			Keep			22.9
Image:								
20000000 OFFICE OF PROVOST				2	Exclude			-
				-				
04XXXXXXX OFFICE OF STUDENT AFFAIRS				2‡			2	
					Calculate		•	
				100	Suppress			
				also -	CORP. COR			
OBXXXXXXX STUDENT GOVERNMENT				- (1)	Drill Down			
				品	Drill Up			
INVOXOX UR-VP-UNIVERSITY RELATIONS				B	Go To			
					1817 T			
				1	Show Attrib	utes	•	
ISOCOCOCOLLEGE OF THE ARTS					Properties (All Departments (list)	0	
					Top of they I	an experience (nac)	4	
In the second college beside construct () the second								
	~							
SK 🕜								

Create a subset without using the drag and drop method.

To create a subset of items, you can select the items holding the CTRL key and using the mouse to Left Click on each item you wish to group. Right click on the item(s) selected and you will be presented with a drop down menu shown below.

Suppression is applied: Rows, Columns. Remov	e All Suppression					
General Ledger Actuals	1	2020		2019	2018	201
		98,395.88				
00XXXXXX BOARD OF TRUSTEES		17-	4,440.09	97,279.81	136,469.55	
0 1XXXXXX OFFICE OF PRESIDENT		3,105	9,062.31	3,236,498.92	3,449,641.42	
02XXXXXX OFFICE OF PROVOST		23,720	0,262.78	33,588,908.78	23,481,031.86	
D3XXXXXX OFFICE ENROLLMENT MANAGEMENT		9,903	3,831.92	12,316,465.73	12,058,727.42	
04000000 OFFICE OF STUDENT AFFAIRS		12,114,931.74		19,306,356.84	15,023,255.60	
05XXXXXX J WAYNE REITZ UNION		6,450,004.06		6,119,679.51	6,066,658.55	
06XXXXXX EM-STUDENT FINANCIAL AFFAIRS		21,272,577.04		9,669,857.55	11,007,990.38	
07XXXXXXX DIVISION-HOUSING		.5.199,284.21		-1,202,557.43	-4,885,460.43	
D8XXXXXX STUDENT GOVERNMENT	Hide	om Set	938.00	-16,944,729.32	-18,309,607.02	
09XXXXXX VP-GOVERNMENTAL RELATIONS	Keep		,776.19	683,452.29	1,212,581.04	
10XXXXXX UR-VP-UNIVERSITY RELATIONS			371.58	926,238.35	1,613,621.32	
1D00000 UF RESEARCH	Exclude		650.96	-790,104.33	-17,637,973.89	
1200000X GRADUATE SCHOOL	Calculate		271.91	6,121,664.41	4,076,708.78	
13XXXXXX COLLEGE OF THE ARTS			,590.14	21,874,118.38	20,537,178.04	
14XXXXXX INFORMATION TECHNOLOGY	Go To	•	110.43	41, 195, 563.83	69,530,051.23	
15XXXXXX COLLEGE-DESIGN CONSTRUC / PLAN	Show Attribut	tes 🕨	484.55	15,194,442.86	13,205,977.78	
16XXXXXX COLLEGE-LIBERAL ARTS/SCIENCES	Properties (Departments)		739.93	148,085,363.32	136,927,510.55	
17XXXXXX COLLEGE-BUSINESS ADMINSTRATION		30,833,518.		38,346,388.99	35,802,425.30	
18XXXXXX COLLEGE-EDUCATION		21,187,055.94		21,584,204.70	21,356,416.94	
19XXXXXX COLLEGE-ENGINEERING		52,717,779.96		99,016,556.51	84,761,064.88	
20XXXXXX INTERNATIONAL CENTER		3,83	3,921.20	3,250,689.97	2,687,016.50	
2 DXXXXXX CHIEF FINANCIAL OFFICER		6,11	8,982.52	1,858,857.62	-6,039,562.31	
2200000X VP-GENERAL COUNSEL		2,239,979.00		3,425,392.30	1,877,427.36	

OK Cancel

From this drop down menu, select the Save as Custom Set... option. This will open the Save as custom set dialog window shown below. Here you will give your Set a name and optionally provide a Description for your set. You can save over an existing Custom Set or save a newly created subset.

Description: Set with 05000000X, 0600000X, 0700000X Departments			144					
My Department Subset			P	Custom Set 1				
Name:			Exis	ting custom sets:				
Save a set from the work area to reuse later or to compar	e against another set. Custom sets a	e saved to the Analysis Ite	ms tab of the Insertable Ob	jects pane.				
ave as custom set								Help
								-
BXXXXXXXXXXXXXXXXXXXXXXXXXXXXXXXXXXXXX	21.187.055.94	21.584.204.70	21.356.416.94	24.049.927.99	23.657.589.35	22.032.316.78	22.373.477.97	20.054.085.98
700000X COLLEGE-BUSINESS ADMINSTRATION	30,853,518.41	38,346,388.99	35,802,425.30	32,714,675.42	29,078,891.21	20,356,043.64	19,674,033.30	26,753,354.53
6000000 COLLEGE-LIBERAL ARTS/SCIENCES	136,038,739.93	148,085,363.32	136,927,510.55	128,176,509.99	119,826,316.20	109,557,126.41	109,337,682.91	102,615,814.62
500000X COLLEGE-DESIGN CONSTRUC / PLAN	13,776,484.55	15,194,442.86	13,205,977.78	12,325,501.60	11,953,003.77	9,973,340.26	10,952,435.59	10,808,159.36
400000X INFORMATION TECHNOLOGY	36,016,110.43	41,195,563.83	69,530,051.23	35,348,746.58	43,070,993.55	33,990,961.48	37,497,575.49	37,582,690.40
300000X COLLEGE OF THE ARTS	19,979,590.14	21,874,118.38	20,537,178.04	18,939,624.10	17,588,983.42	15,996,076.62	17,077,170.33	15,087,273.67
200000X GRADUATE SCHOOL	2,798,271.91	6,121,664.41	4,076,708.78	4,763,693.77	4,820,648.08	4,879,226.41	4,712,380.75	2,532,815.77
DODDOX UF RESEARCH	10,048,650.96	-790, 104.33	-17,637,973.89	1,396,339.85	8,738,631.49	39,411,986.63	5,178,551.73	10,794,068.70
000000X UR-VP-UNIVERSITY RELATIONS	-773,371.58	926,238.35	1,613,621.32	1,395,212.33	947,925.80	1,102,600.45	891,212.73	888,810.16
9000000 VP-GOVERNMENTAL RELATIONS	1,354,776.19	683,452.29	1,212,581.04	1,277,653.42	1,117,116.59	1,501,010.20	728,448.76	377,065.81
800000X STUDENT GOVERNMENT	-18,214,938.00	-16,944,729.32	-18,309,607.02	-14,896,405.15	-14,772,844.60	-14,625,852.91	-14,098,053.46	-10,699,100.79
700000 DIVISION-HOUSING	-5, 199, 284. 21	-1,202,557.43	-4,885,460.43	2,365,832.64	-47,820,145.95	5,899,830.97	12,185,433.97	12,493,004.31
5000000 EM-STUDENT FINANCIAL AFFAIRS	21,272,577.04	9,669,857.55	11,007,990.38	15,983,362.48	16,276,224.65	17,540,077.06	17,313,172.79	14,031,346.69
DODDOX J WAYNE REITZ UNION	6,450,004.06	6,119,679.51	6,066,658.55	7,688,340.68	6,454,239.23	6,024,590.30	5,827,990.40	5,479,436.48
XXXXXX OFFICE OF STUDENT AFFAIRS	12,114,931.74	19,306,356.84	15,023,255.60	15,581,338.60	14,450,837.88	12,345,215.58	14,360,320.91	14,883,891.20

Your custom Sets are saved to the Analysis Items tab of the Insertable Objects pane.

File Edit View Settings Run Help	
🗅 🔗 🖬 🐚 🗙 🗠 🔍 🕨 - 🖼 - 🛛 7 - 포 - 🔞 - 🕸 - 🕮 🗵 - 💹	▾│∰▾∭▾│▨ 睨
Insertable Objects Analysis items Custom sets	Rows:0 Departments Suppression is applied: Rows, Columns. Remove All Suppression
	General Ledger Actuals
⊕Other analyses	
	00XXXXX BOARD OF TRUSTEES
	0 1XXXXXX OFFICE OF PRESIDENT
	02XXXXXX OFFICE OF PROVOST
	03XXXXXX OFFICE ENROLLMENT MANAGEMENT
	04XXXXX OFFICE OF STUDENT AFFAIRS
	05XXXXXX J WAYNE REITZ UNION

Where they can easily be dragged onto the worksheet to replace rows, columns, or used as a Context filter. The Custom Set's use menu can be accessed by right clicking on the Custom Set. See below.

Insertable Objects		Rowsto
Analysis items		 All Depart
Custom sets		Suppressi
Custom Set 1		
My Department Sub	set	
🗄 🧰 Other analyses	Rename	05000000 3
	Delete	06X00XXX EM
	Insert +	0700000X DI
	Replace +	Total
	Filter as Context	

A Few Reminders

- Drag-n-drop-it's that easy!
- Use Internet Explorer browser

Help

- 392-HELP UF Help Desk
- Include details:
 - o Browser Information
 - o Navigation
 - Error Messages
 - Expected Results
- Include your UFID and/or GatorLink username

Additional Reference Material

IBM® COGNOS® ANALYSIS STUDIO OVERVIEW https://www.ibm.com/support/knowledgecenter/en/SSEP7J_11.0.0/com.ibm.swg.ba.cognos.ug_cr_pp s.doc/c_id_ans_overview.html#id_ans_overview

IBM® COGNOS® ANALYSIS STUDIO CANVAS/INTERFACE https://www.ibm.com/support/knowledgecenter/en/SSEP7J_11.0.0/com.ibm.swg.ba.cognos.ug_cr_pp s.doc/c_id_pps_ui_window.html#id_pps_ui_window